Mission

The Department of Agriculture, Weights & Measures' mission is to protect, enhance and promote the preservation of agriculture and the environment while sustaining the public health, safety and welfare of all citizens, and to provide consumer and marketplace protections through the fair and equitable enforcement of laws and regulations.

The Department of Agriculture, Weights & Measures is responsible for enforcing laws and regulations from the California Food and Agricultural Code, the Business and Professions Code, the Health & Safety Code, the Government Code, the Civil Code, the California Code of Regulations and the County of El Dorado Codes pertaining to agriculture, and weights and measures.

Program Summaries

Pesticide Use EnforcementTotal Appropriations: \$306,310Positions: 2.59 FTETotal Revenues: \$210,183Extra Help: \$0Net County Cost: \$96,127

The pesticide laws and regulations of California require safe, responsible handling of pesticides from the time of purchase through transportation, storage, usage and disposal. The safety of employees, the environment, and the public are of paramount importance in this program. The enforcement of the regulations by this department applies to all agricultural, non-agricultural and structural usage. The more toxic pesticides are regulated under the restricted materials permit program.

Administration positions are proportionally allocated to provide oversight, direction and support for the Pesticide Use Enforcement program which includes accounting, personnel, payroll, purchasing, office support, budgeting and contract administration. The two main revenue sources are: California Department of Food and Agriculture unclaimed gas tax for Pesticide Regulatory Activities pursuant to §224(a) of the Food and Agricultural Code, and the California Department of Pesticide Regulation distribution of the Pesticide Mill Assessment collections in accordance with §12844 of the Food and Agricultural Code.

Agriculture Total Appropriations: \$604,242
Positions: 3.88 FTE Total Revenues: \$446,040
Extra Help: 6 Seasonal Net County Cost: \$158,202

The department is responsible for numerous mandated programs that promote, protect and enhance various aspects of agricultural activities:

Pest Exclusion – Plant Protection & Quarantine Inspection

Personnel working in this program inspect incoming commodities that may be carrying invasive pests that could be damaging to agriculture in El Dorado County or California. The goal of this program is to prevent non-indigenous, harmful pests from becoming established here. Pest Exclusion promotes a healthy agricultural economy, as California's crops are kept free of exotic pests that could require the imposition of restrictive quarantine measures and cost hundreds of thousands of dollars to control. This program facilitates the exportation of our unprocessed

agricultural products to other states and countries. Three staff members are trained and certified as USDA-APHIS Inspectors for issuing Federal Phytosanitary Certificates on commodities for export. This program is the first line of defense against importation and exportation of economically important pests.

Pest Detection

The Pest Detection Program serves as the second line of defense for the pest prevention and quarantine programs. The basic premise for this program is the early detection of exotic pest infestations of some of the more potentially devastating pests, such as the Mediterranean fruit fly, Oriental fruit fly, Melon fly, Gypsy moth and Japanese beetle, before they become established in the county. Delimitation trapping for new pests of concern that have quarantine areas within the state include Light Brown Apple Moth, Asian Citrus Psyllid and European Grapevine Moth. This program also helps to prevent the need for increased pesticide usage while providing the agriculture industries the flexibility to ship products throughout the world.

Traps are also placed in vineyards to detect infestations of Glassy-winged Sharpshooter (GWSS) before they reach uncontrollable population levels.

<u>Pest Management – Vegetation Management</u>

There are nine different noxious weed species under eradication throughout the County. Most weed species in El Dorado County are listed as 'A' rated weeds by the State, and are of limited distribution throughout California. By continuing with an early detection and rapid response strategy, the department is stopping the introduction and spread of these plants which helps to protect agriculture, including range and timberlands and the environment. Integrated Pest Management techniques are used whenever possible in this program.

Glassy-winged Sharpshooter

The Glassy-winged Sharpshooter (GWSS) Pest Management Program was initiated in 1999 to prevent the introduction of this insect to El Dorado County. GWSS is known to spread Pierce's Disease, which can devastate vineyard plantings. The pest-monitoring program includes inspections of all nursery stock shipped into the County from known infested areas. In addition, over 336 insect traps were deployed and monitored in nurseries, vineyards and in urban and rural locations throughout the County.

Historically the department utilizes extra-help Agricultural Biology Technician employees (6) for Pest Management programs. Using extra-help for these part-time seasonal positions allows the Department to use lower paid non-certified inspectors and work crew members rather than full time employees with benefits. The Department is required to submit work plans for each season that include detailed labor hours which are calculated by using the lower seasonal extra help employee wages and incorporate contract work crews that can execute the short term seasonal work.

Vertebrate Pest Management

The goal of this program is to target specific rodent pests without impacting other beneficial or non-target populations of mammals and birds.

Although the department previously sold rodenticides to growers and homeowners, the "restricted use" status of those materials has changed, making it no longer practical to offer these rodenticides for sale to the public. We now offer advice on rodent control in various settings. These rodents can cause tremendous agricultural and structural damage while also

acting as vectors for various life threatening diseases that are transmittable to humans. Some of the transmittable diseases include bubonic plague, rabies and hanta virus.

Integrated Pest Management

Integrated Pest Management (IPM) helps growers, pest control advisors and home/garden owners use various mechanical, biological and chemical practices in handling pest infestations. IPM emphasizes preventive methods that provide economical, long-term solutions to pest problems while minimizing hazards to human health and the environment. IPM techniques also can reduce the use of pesticides.

Nursery Inspection

Inspections are performed on nursery stock entering El Dorado/Alpine County and nursery stock produced within the County. These inspections help protect the environment and foster fair competition by assuring the customer that plants are free from certain plant pests. This allows growers to ship their products throughout the state, nation and world.

Seed Inspection

The inspection of various seeds is designed to protect growers from purchasing and planting below standard seed. Seed must be labeled with an accurate percentage of germination, test date, kind of seed, and the percentage of hard seed and weed seed.

Apiary Inspection

Apiary inspections are made for the purpose of sustaining the continued health of the bee industry in California which directly translates into the successful production of numerous crops.

Fresh Fruit, Nut, Vegetable and Honey Quality Control

This program is responsible for enforcing quality standards for many of the fresh fruit, nuts, vegetables and honey available for sale at the wholesale and retail level. These standards are set by the industry and serve four purposes:

- 1. To assist the production agricultural industry in maintaining high quality produce, and
- 2. To permit the buying of produce "sight unseen" by ensuring that a "grade" placed on the produce is standardized throughout the industry, and
- 3. To protect the consumer from inferior quality produce, and
- 4. To promote fair competition.

Egg Quality Control

This program is designed similarly to the fruit and vegetable quality control program above. It assures a standardized grading, sizing and cleanliness system so that the egg producing industry remains competitive while affording protection to the consumer. Additionally, some of the egg quality standards protect the health of the public.

Certified Farmers' Market (Direct Marketing)

These locally important markets give the producers of farm products the option of selling directly to the consumer without the requirements of meeting size, pack, container, and labeling requirements (Standardization). These markets give the public a "direct" link to the production of the crop by buying the produce from the grower. Eight markets operate in the county with numerous growers from both in and out of the county participating in them.

Organic Producers

The department is the local enforcement agency concerning the registration, investigation of complaints and auditing of organic producers and handlers. Producers and businesses are assisted with the registration process by explaining the requirements of the California Organic Law and Federal Organic Act.

Crop Report

The annual crop report is required by the California Food and Agricultural Code for the purpose of publishing an accurate and meaningful report concerning the agricultural conditions in El Dorado/Alpine County. Lending/financial institutions and realty agencies, as well as prospective agricultural land purchasers, are extremely interested in the annual crop report.

Administration positions are proportionally allocated to provide oversight, direction and support for Agriculture programs which includes budgeting, accounting, personnel, payroll, purchasing, office support and contract administration of contracts through the State of California, Department of Food and Agriculture and private grants. The principle funding source for these programs is the County's share of unclaimed gas tax as authorized by the Food and Agricultural Code § 224(g)

Weights & MeasuresTotal Appropriations: \$168,563Positions: 1.36 FTETotal Revenues: \$123,896Extra Help: \$0Net County Cost: \$44,667

Weights & Measures affects everyone's daily life through the inspections of all commercially used devices such as gas pumps, scales and scanners and also the testing of packages to ensure the product inside the package actually weighs or measures as much as is stated on the label. The department also enforces requirements for petroleum products including antifreeze, brake fluid, motor oil, grades of diesel and octane levels of gasoline. This year the expanded weighmaster contract is intended to deter fraudulent transactions at junk dealers and recyclers, to decrease the sale of stolen property.

The mission of weights and measures is to allow a good value comparison to the consumer while maintaining fair competition between businesses.

Administration positions are proportionally allocated to provide oversight, direction and support for the Weights & Measures programs. The department's revenue sources include inspection reimbursement for Service Agents, Petroleum Products Compliance and Weighmaster Enforcement through the State of California, Department of Food and Agriculture Division of Measurement Standards and the annual device registration for commercially used devices such as gasoline dispensers, scales, taxicabs, etc.

Wildlife Services
Positions: 1.3 FTE
Contract with USDA

Total Appropriations: \$156,600 Total Revenues: \$37,061 Net County Cost: \$119,539

The Wildlife Services program is a cooperative venture between El Dorado/Alpine County and the United States Department of Agriculture – The USDA provides 1.0 FTE through contract to

match the County's 1.0 FTE dedicated to this program. There are two types of protection offered under this program:

- Urban animal damage. These situations involve homeowners who have skunks, raccoons, or other wildlife that have taken up residence in the vicinity of their home, and are causing property damage or they are a threat to their pets or to human health and safety.
- Farmers and ranchers with livestock, crop and/or property loss. Typically, these situations involve both domestic and wild animal damage on agricultural land.

The main focus of the program is to remove only the animals that are causing the problem.

Administration and oversight are provided by the Agricultural Commissioner and the USDA Regional Wildlife Services Supervisor. The department's appropriations include a contract with USDA. Revenue's include a portion of unclaimed gas tax received from the State of California, Department of Food and Agriculture.

Agricultural Commission
Positions: .87 FTE

Extra Help: \$0

Total Appropriations: \$106,975
Total Revenues: \$25,317
Net County Cost: \$81,658

Created in 1967 by the Board of Supervisors, the Agricultural Commission acts in an advisory capacity to the Board and the Planning Commission on all matters related to agriculture. The Agricultural Commission's scope of interest includes a wide variety of agricultural, timber and land use issues including agricultural land preservation, agricultural production, forestland preservation and forest production. The Commission also advises the Board of procedures and techniques requiring legislative or policy actions that would encourage and promote agricultural activities that are conducive to the continued well being of El Dorado/Alpine County.

The Commission consists of seven members representing various aspects of the agricultural and timber industries. The Agricultural Commissioner/Sealer provides staff support for the Agricultural Commission. The County Agricultural Commissioner/Sealer acts as ex-officio member to the Commission.

Agricultural Grading Permits- Whenever agricultural grading activities convert one acre or more of undisturbed vegetation to agricultural cropland, the owner is required to obtain an agricultural permit through the Agricultural Commissioner's office. All erosion control measures included in the agricultural permit are required to be implemented. All agricultural practices, including fuel reduction and fire protection, that do not change the contour of the land and that use "best management practices" as recommended by the County Agricultural Commission and adopted by the Board of Supervisors are exempt from the permit requirement but not the application process.

Land Use-Project objectives for the Targeted General Plan Amendment and Zoning Ordinance Update included preservation and promotion of agriculture and natural resources within the county. The department staff has worked on the analysis of the Agricultural Districts and alternatives for different Ag marketing sections in the zoning ordinance. The department will

work on implementation of any changes approved by the Board of Supervisors in the updated General Plan.

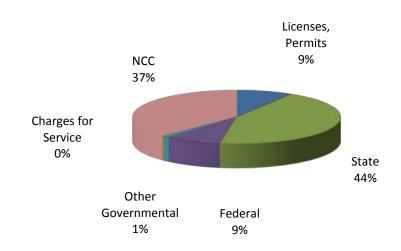
Biological Polices-Staff will work with the hired consultant in the development of comprehensive policies to address impacts of the County's important biological resources, resulting from new development pursuant to the County's General Plan.

Administration positions are proportionally allocated to provide oversight, direction and support for the Agricultural Commission which includes budgeting, accounting, personnel, payroll, purchasing, office support and fee processing. Revenue source is funded by a portion of unclaimed gas tax received from the State of California, Department of Food and Agriculture and fees pertaining to agricultural setback reduction requests.

Financial Charts

Source of Funds

State Contracts (\$588,041): The Agriculture Department's largest revenue source outside of the County's General Fund unclaimed gas tax at \$273,421. Other large sources of funding in category the state include \$162,757 for state contracts and reimbursements for pest detection and enforcement, including invasive weeds, and \$144,503 reimbursement for the County portion of the State mill assessment based on pesticide sales.



Federal (\$116,673): This includes federally funded grants for the noxious weed program through the California Department of Food and Agriculture. This year the department secured new funding through Sierra Nevada Conservancy for the noxious weed eradication program. This funding represented a substantial increase in funds available to support our noxious weed program from the previous year. With these funds we are able to continue our survey and detection efforts to protect El Dorado County from noxious weeds. Coupling this with an early detection rapid response approach we are able to decrease the overall populations of noxious weeds, in all treatment areas. This funding is integral to our continued efforts in protecting agriculture and our natural resources detrimental effects of noxious weeds.

License, Permit, & Franchises (\$117,363): This revenue is from registration and license fees from structural and other pest control operators and pilots, as well as commercial weighing and measuring device registration fees.

Other Governmental Agencies (\$13,727): This category includes contracts with Alpine County to enforce agricultural, weights & measures services.

Charge for Services (\$6,193): Charges for service primarily consists of the Agricultural Commission's review fees for agriculture zoning related issues for general plan implementation, and small farm inspections for El Dorado Irrigation District. Other charges include hazardous materials emergency business plan inspections, and testing of non-commercial scales at an hourly charge.

Use of Money & Property (\$300): The department rents a gopher machine, spray and weed equipment to the general public.

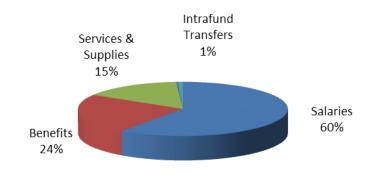
Miscellaneous (\$200): A small amount of revenue is generated from the sale of Neutroleum Alpha, an odor masker and the sale of nonrestricted-use pesticide gas cartridges for ground squirrel control.

Net County Cost (\$500,193): The department is primarily funded with discretionary General Fund tax dollars. These revenues are collected in Department 15 – General Fund Other Operations.

Use of Funds

Salaries & Benefits (\$1,122,544): Primarily comprised of permanent salaries (\$682,412), health insurance (\$132,216), temporary help (\$110,073) and retirement (\$138,501).

Services & Supplies (\$206,081): Primarily comprised of & specialized services related to Agricultural and Weights & Measures purchases; United State Department of Agriculture, Animal & Plant



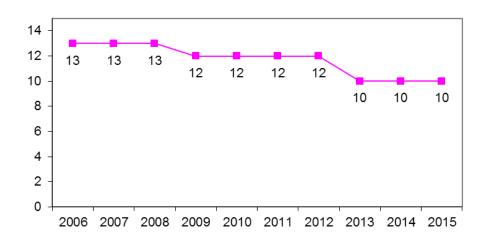
Health Inspection Service Contract (\$43,004), rental and lease of vehicles (\$34,500), general liability insurance (\$5,492) and fuel purchases (\$34,000).

Intrafund Transfers (\$10,817): Primarily charges for aerial photos, IT programming, mail and stores cost applied charges.

Other Charges (\$3,248): Other charges consist of charges from the Department of Transportation for maintenance services on county owned vehicles.

Staffing Trend

Staffing for the Agriculture Department has decreased slightly over the past several years. The Department is not requesting any staffing changes in FY 2014-15.



Chief Administrative Office Comments

The Recommended Budget represents an increase \$45,113 or 6% in revenues and an increase of \$25,819 or 2% in appropriations when compared to the FY 2013-14 approved budget. As a result, the Net County Cost decreased by \$19,294 or 4%.

The change in revenue reflects an increase in Noxious Weed grant funding through the Sierra Nevada Conservancy (\$61,673) offset with a decrease in State unclaimed gas tax (UGT) funding (\$16,133). The estimated UGT funding amount for FY 2014-15 is \$273,421 and is based on the actual amount received in FY 2013-14.

Overall appropriations remain relatively flat at \$1,342,690, an increase of \$25,819 over FY 2013-14. Temporary employees for the Noxious Weed Program has been increased due to the increase of funding for this program as noted above.

The Recommended Budget includes an increase (\$8,873) in funding for a Memorandum of Understanding with the United States Department of Agriculture (USDA) for the provision of wildlife damage management services (\$43,004). Services include both urban/residential animal damage issues as well as protection of agricultural lands (livestock and crops).

Financial Information by Fund Type

FUND TYPE: 10 GENERAL FUND **DEPARTMENT:** 26 AG - AGRICULTURAL COMMISSIONER

	MID-YEAR PROJECTION	CURRENT YR APPROVED BUDGET	DEPARTMENT REQUEST	CAO RECOMMENDED BUDGET	DIFFERENCE
TYPE: R REVENUE					
SUBOBJ SUBOBJ TITLE					
0210 LICENSE: BUSINESS	5,000	5,000	5,000	5,000	0
0260 OTHER LICENSE & PERMITS	114,294	114,294	112,363	112,363	-1,931
CLASS: 02 REV: LICENSE, PERMIT, &	119,294	119,294	117,363	117,363	-1,931
0421 RENT: EQUIPMENT	300	300	300	300	0
CLASS: 04 REV: USE OF MONEY & PROPERTY	300	300	300	300	0
0720 ST: AGRICULTURE	167,565	167,565	162,757	162,757	-4,808
0722 ST: PESTICIDE USE ENFORCEMENT	132,838	132,838	144,503	144,503	11,665
0723 ST: SEED INSPECTION	200	200	200	200	0
0724 ST: NURSERY INSPECTION	500	500	500	500	0
0727 ST: WEIGHTS & MEASURES	4,300	4,300	6,460	6,460	2,160
0728 ST: FRUIT & VEGETABLE CERTIFICATE	200	200	200	200	0
0729 ST: UNCLAIMED GAS TAX REFUND	289,554	289,554	273,421	273,421	-16,133
CLASS: 05 REV: STATE INTERGOVERNMENTAL	_ 595,157	595,157	588,041	588,041	-7,116
1100 FED: OTHER	55,000	55,000	116,673	116,673	61,673
CLASS: 10 REV: FEDERAL	55,000	55,000	116,673	116,673	61,673
1200 REV: OTHER GOVERNMENTAL AGENCIES	13,727	13,727	13,727	13,727	0
CLASS: 12 REV: OTHER GOVERNMENTAL	13,727	13,727	13,727	13,727	0
1480 AGRICULTURAL SERVICES	11,050	11,050	3,550	3,550	-7,500
1742 MISC: COPY FEES	100	100	100	100	0
1744 MISC: INSPECTIONS OR SERVICES	2,000	2,000	2,000	2,000	0
1800 INTERFND REV: SERVICE BETWEEN FUND	556	556	543	543	-13
CLASS: 13 REV: CHARGE FOR SERVICES	13,706	13,706	6,193	6,193	-7,513
1920 OTHER SALES	200	200	200	200	0
CLASS: 19 REV: MISCELLANEOUS	200	200	200	200	0
TYPE: R SUBTOTAL	797,384	797,384	842,497	842,497	45,113

Financial Information by Fund Type

FUND TYPE: 10 GENERAL FUND **DEPARTMENT**: 26 AG - AGRICULTURAL COMMISSIONER

		MID-YEAR PROJECTION	CURRENT YR APPROVED BUDGET	DEPARTMENT REQUEST	CAO RECOMMENDED BUDGET	DIFFERENCE
TYPF: F	EXPENDITURE					
	J SUBOBJ TITLE					
3000	PERMANENT EMPLOYEES / ELECTED	604,422	604,422	682,412	682,412	77,990
3001	TEMPORARY EMPLOYEES	86,170	86,170	110,073	110,073	23,903
3002	OVERTIME	5,000	5,000	5,000	5,000	0
3004	OTHER COMPENSATION	4,370	4,370	6,534	6,534	2,164
3020	RETIREMENT EMPLOYER SHARE	118,348	118,348	138,501	138,501	20,153
3022	MEDI CARE EMPLOYER SHARE	10,013	10,013	11,399	11,399	1,386
3040	HEALTH INSURANCE EMPLOYER	167,767	167,767	132,216	132,216	-35,551
3041	UNEMPLOYMENT INSURANCE EMPLOYER	3,547	3,547	2,132	2,132	-1,415
3042	LONG TERM DISABILITY EMPLOYER	2,174	2,174	1,694	1,694	-480
3043	DEFERRED COMPENSATION EMPLOYER	2,841	2,841	3,353	3,353	512
3046	RETIREE HEALTH: DEFINED	11,184	11,184	9,769	9,769	-1,415
3060	WORKERS' COMPENSATION EMPLOYER	9,527	9,527	7,461	7,461	-2,066
3080	FLEXIBLE BENEFITS	12,000	12,000	12,000	12,000	0
CLASS:	30 SALARY & EMPLOYEE BENEFITS	1,037,363	1,037,363	1,122,544	1,122,544	85,181
4000	AGRICULTURE	5,000	5,000	5,000	5,000	0
4020	CLOTHING & PERSONAL SUPPLIES	1,500	1,500	1,500	1,500	0
4040	TELEPHONE COMPANY VENDOR	1,200	1,200	1,200	1,200	0
4041	COUNTY PASS THRU TELEPHONE CHARGES	S 500	500	500	500	0
4080	HOUSEHOLD EXPENSE	500	500	500	500	0
4100	INSURANCE: PREMIUM	24,702	24,702	5,492	5,492	-19,210
4140	MAINT: EQUIPMENT	500	500	500	500	0
4141	MAINT: OFFICE EQUIPMENT	600	600	600	600	0
4144	MAINT: COMPUTER	1,237	1,237	1,237	1,237	0
4160	VEH MAINT: SERVICE CONTRACT	1,500	1,500	4,000	4,000	2,500
4161	VEH MAINT: PARTS DIRECT CHARGE	1,000	1,000	1,000	1,000	0
4162	VEH MAINT: SUPPLIES	100	100	100	100	0
4164	VEH MAINT: TIRE & TUBES	1,000	1,000	1,000	1,000	0
4165	VEH MAINT: OIL & GREASE	100	100	100	100	0
4180	MAINT: BUILDING & IMPROVEMENTS	400	400	400	400	0
4220	MEMBERSHIPS	4,595	4,595	4,620	4,620	25
4221	MEMBERSHIPS: LEGISLATIVE ADVOCACY	13,362	13,362	14,003	14,003	641
4260	OFFICE EXPENSE	5,000	5,000	5,000	5,000	0
4261	POSTAGE	3,200	3,200	3,200	3,200	0
4262	SOFTWARE	2,600	2,600	2,600	2,600	0
4263	SUBSCRIPTION / NEWSPAPER / JOURNALS	300	300	300	300	0
4264	BOOKS / MANUALS	300	300	300	300	0
4265	LAW BOOKS	275	275	275	275	0
4266	PRINTING / DUPLICATING SERVICES	1,750	1,750	1,750	1,750	0
4300	PROFESSIONAL & SPECIALIZED SERVICES	44,001	44,001	51,404	51,404	7,403
4324	MEDICAL, DENTAL, LAB & AMBULANCE SRV	2,646	2,646	2,646	2,646	0
4400	PUBLICATION & LEGAL NOTICES	400	400	400	400	0

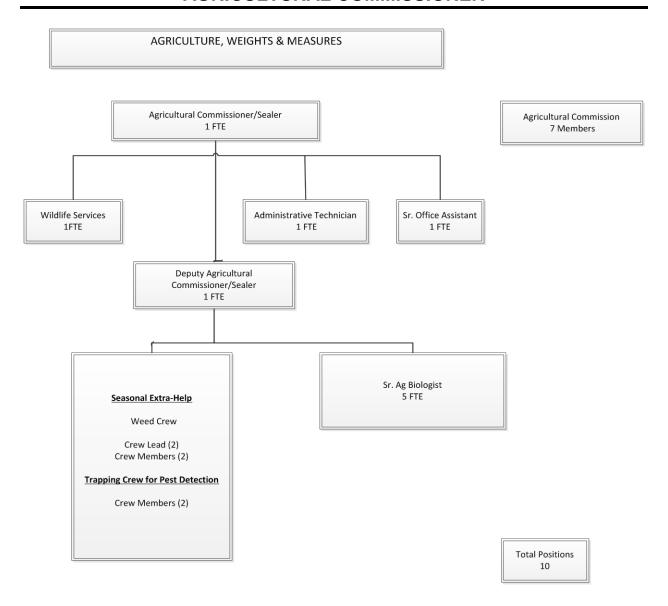
Financial Information by Fund Type

FUND TYPE: 10 GENERAL FUND **DEPARTMENT**: 26 AG - AGRICULTURAL COMMISSIONER

		MID-YEAR PROJECTION	CURRENT YR APPROVED BUDGET	DEPARTMENT REQUEST	CAO RECOMMENDED BUDGET	DIFFERENCE
4420		RENT & LEASE	: EQUIPMENT	4,500 4,500	4,500 4,500	0
4460	EQUIP: SMALL TOOLS & INSTRUMENTS	2,000	2,000	2,400	2,400	400
4461	EQUIP: MINOR	4,156	4,156	2,600	2,600	-1,556
4462	EQUIP: COMPUTER	3,700	3,700	3,194	3,194	-506
4464	EQUIP: LAW ENFORCEMENT	0	0	2,360	2,360	2,360
4500	SPECIAL DEPT EXPENSE	2,000	2,000	2,100	2,100	100
4503	STAFF DEVELOPMENT	500	500	2,000	2,000	1,500
4529	SOFTWARE LICENSE	3,300	3,300	3,300	3,300	0
4534	AMMUNITION	0	0	500	500	500
4600	TRANSPORTATION & TRAVEL	2,300	2,300	2,300	2,300	0
4602	MILEAGE: EMPLOYEE PRIVATE AUTO	1,729	1,729	1,700	1,700	-29
4605	RENT & LEASE: VEHICLE	37,490	37,490	34,500	34,500	-2,990
4606	FUEL PURCHASES	39,940	39,940	34,000	34,000	-5,940
4608	HOTEL ACCOMMODATIONS	750	750	1,000	1,000	250
CLASS:	40 SERVICE & SUPPLIES	220,633	220,633	206,081	206,081	-14,552
5300	INTERFND: SERVICE BETWEEN FUND	6,200	6,200	3,248	3,248	-2,952
CLASS:	50 OTHER CHARGES	6,200	6,200	3,248	3,248	-2,952
7200	INTRAFUND TRANSFERS: ONLY GENERAL	6,365	6,365	6,000	6,000	-365
7220	INTRAFND: TELEPHONE EQUIPMENT &	5,200	5,200	4,500	0	-5,200
7223	INTRAFND: MAIL SERVICE	2,551	2,551	2,774	2,774	223
7224	INTRAFND: STORES SUPPORT	103	103	43	43	-60
7227	INTRAFND: MAINFRAME SUPPORT	19,375	19,375	0	0	-19,375
7229	INTRAFND: PC SUPPORT	1,000	1,000	1,000	0	-1,000
7231	INTRAFND: IS PROGRAMMING SUPPORT	1,500	1,500	1,500	1,500	0
7232	INTRAFND: MAINT BLDG & IMPROVMNTS	500	500	500	500	0
7234	INTRAFND: NETWORK SUPPORT	16,081	16,081	0	0	-16,081
CLASS:	72 INTRAFUND TRANSFERS	52,675	52,675	16,317	10,817	-41,858
TYPE: E	SUBTOTAL	1,316,871	1,316,871	1,348,190	1,342,690	25,819
FUND T	YPE: 10 SUBTOTAL	519,487	519,487	505,693	500,193	-19,294
DEPAR	TMENT: 26 SUBTOTAL	519,487	519,487	505,693	500,193	-19,294

Personnel Allocations

	2013-14	2014-15	2014-15	
Classification Title	Adjusted	Dept	CAO	Diff from
	Allocation	Request	Recm'd	Adjusted
Ag Comm./Sealer Weights & Measures	1.00	1.00	1.00	-
Administrative Technician	1.00	1.00	1.00	-
Ag Biologist/Standards Inspector I/II/Sr.	5.00	5.00	5.00	-
Deputy Ag Commissioneer	1.00	1.00	1.00	-
Sr. Office Assistant	1.00	1.00	1.00	-
Wildlife Specialist	1.00	1.00	1.00	-
Department Total	10.00	10.00	10.00	-



Ten Year History

	05/06	06/07	07/08	08/09	09/10
	Actual	Actual	Actual	Actual	Actual
Licenses, Permits	69,522	86,725	86,775	119,985	124,819
Fines, Forfeitures	-	-	-	-	-
Use of Money	2,293	4,440	4,213	2,292	2,419
State	685,451	701,986	807,186	757,244	793,753
Federal	-	21,956	21,956	31,237	87,111
Other Governmental	11,859	24,452	24,452	25,075	25,727
Charges for Service	8,361	12,937	14,566	11,752	7,407
Misc.	2,197	1,145	1,111	1,378	1,349
Total Revenue	779,683	853,641	960,259	948,963	1,042,585
Salaries	665,816	768,839	811,545	704,789	746,912
Benefits	305,119	341,996	382,980	328,325	304,094
Services & Supplies	240,241	243,217	234,010	210,675	284,607
Other Charges	38,704	3,421	1,842	24,972	2,900
Fixed Assets	20,259	47,250	-	10,868	-
Operating Transfers	-	-	3,389	-	-
Intrafund Transfers	59,442	82,729	38,913	55,560	35,834
Total Appropriations	1,329,581	1,487,452	1,472,679	1,335,189	1,374,347
NCC	549,898	633,811	512,420	386,226	331,762
FTE's	13	13	13	12	12

Ten Year History

	10/11	11/12	12/13	13/14	14/15
	Actual	Actual	Actual	Projected	Budget
Licenses, Permits	125,104	124,107	108,259	119,294	117,363
Fines, Forfeitures	-	550	1,680	-	-
Use of Money	207	266	224	300	300
State	679,654	685,591	618,339	595,157	588,041
Federal	201,914	189,106	67,636	55,000	116,673
Other Governmental	25,727	25,727	13,727	13,727	13,727
Charges for Service	11,452	12,367	41,948	13,706	6,193
Misc.	1,840	148	7,022	200	200
Total Revenue	1,045,898	1,037,862	858,835	797,384	842,497
Salaries	770,737	738,885	683,818	699,962	804,019
Benefits	340,791	328,024	315,903	337,401	318,525
Services & Supplies	255,322	205,386	143,468	220,633	206,081
Other Charges	4,312	3,223	9,020	6,200	3,248
Fixed Assets	-	-	5,304	-	-
Operating Transfers	-	-	-	-	-
Intrafund Transfers	42,514	45,646	8,180	52,675	10,817
Total Appropriations	1,413,676	1,321,164	1,165,693	1,316,871	1,342,690
NCC	367,778	283,302	306,858	519,487	500,193
FTE's	12	12	10	10	10

10 Year Variance				
	\$ Change	% Change		
Licenses, Permits	47,841	69%		
Fines, Forfeitures	-	N/A		
Use of Money	(1,993)	-87%		
State	(97,410)	-14%		
Federal	116,673	N/A		
Other Governmental	1,868	16%		
Charges for Service	(2,168)	-26%		
Misc.	(1,997)	-91%		
Total Revenue	62,814	8%		
Salaries	138,203	21%		
Benefits	13,406	4%		
Services & Supplies	(34,160)	-14%		
Other Charges	(35,456)	-92%		
Fixed Assets	(20,259)	-100%		
Operating Transfers	-	N/A		
Intrafund Transfers	(48,625)	-82%		
Total Appropriations	13,109	1%		
NCC	(49,705)	-9%		
FTE's	(3.0)	-17%		

Notes		

Page intentionally blank